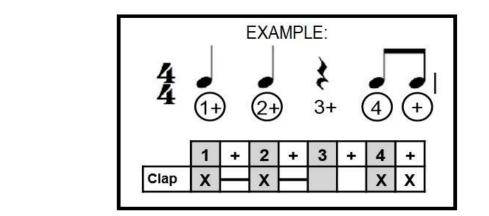
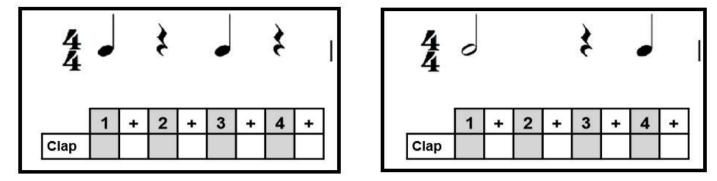
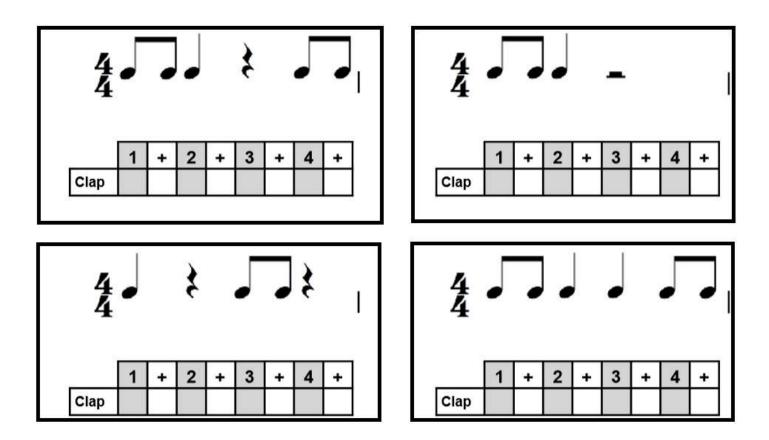
## **RHYTHM PRACTICE PACKET** No. 1

Read the example. See how an 'X' has been placed on the count where you would clap the note? A line indicates the note is still going on. No mark means a rest. Do the same for the other 6 measures:







## Rhythms in 4/4 time using quarter, eighth, half, whole notes and rests

Clap and count the following rhythms:

Clap and count the following rhythms: